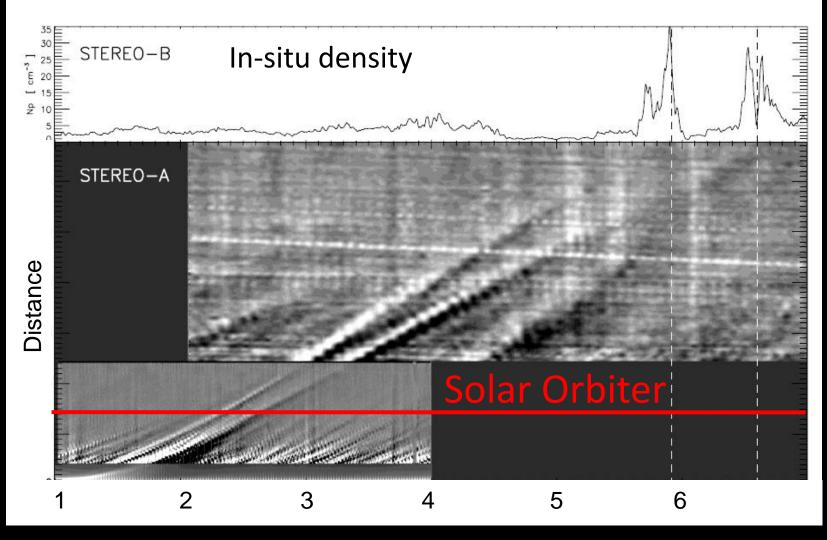
Solar Orbiter

Exploring the Sun-heliosphere connection

Tim Horbury, Imperial College London

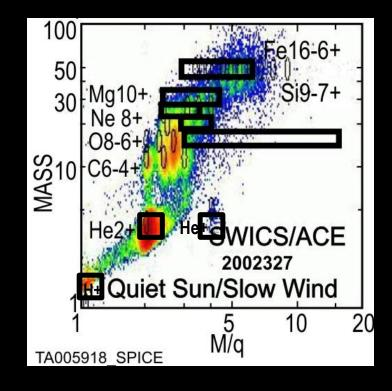
The need for near-Sun observations



Days


Linking Sun and the solar wind

- We need to measure the same parameter on the Sun and in space to make the link
 - Heavy ion charge states and composition
 - Magnetic polarity
 - Energetic particles
- Solar Orbiter will make all of these measurements with both remote sensing and in situ instruments



Solar Orbiter science questions

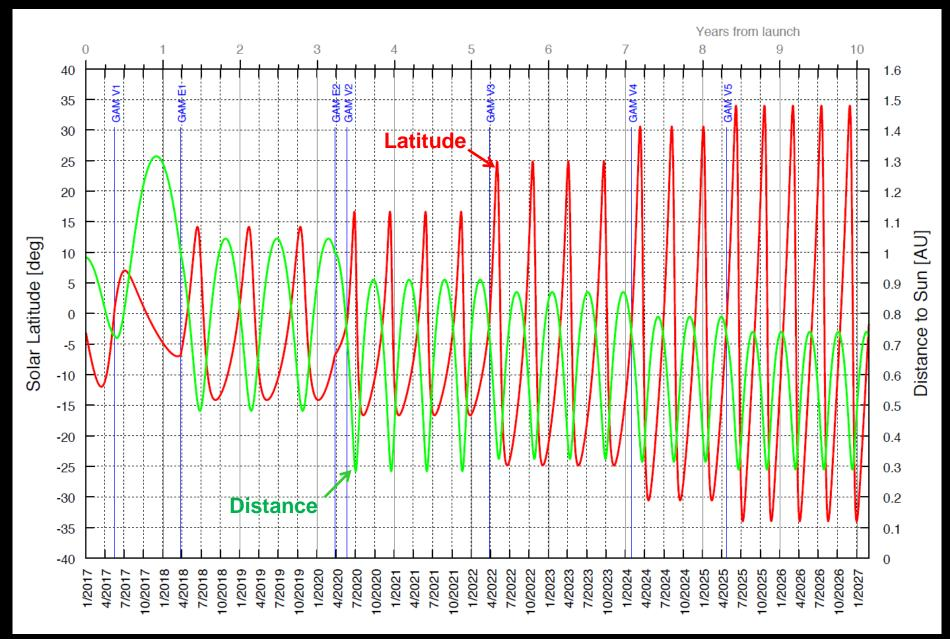
- How and where do the solar wind plasma and magnetic field originate in the corona?
- How do solar transients drive heliospheric variability?
- How do solar eruptions produce energetic particle radiation that fills the heliosphere?
- How does the solar dynamo work and drive connections between the Sun and the heliosphere?



Mission overview

- Sun-pointing spacecraft with heat shield
- Carefully optimised payload of ten remote sensing and in situ instruments
- Launch: January 2017
- Cruise 3 years; nominal mission 3.5 years; 2.5 year extended
- Minimum perihelion: 0.28 AU
- Fast perihelion motion: solar features visible for almost complete rotation
- Out of ecliptic: first good view of solar poles

In situ instruments							
SWA	Solar wind analyser	Chris Owen, UK	Sampling protons, electrons and heavy ions in the solar wind				
EPD	Energetic particle detector	Javier Rodriguez- Pacheco, Spain	Measuring timing and distribution functions of accelerated energetic particles				
MAG	Magnetometer	Tim Horbury, UK	High-precision measurements of the heliospheric magnetic field				
RPW	Radio and plasma wave analyser	Milan Maksimovic, France	Studying local electromagnetic and electrostatic waves and solar radio bursts				
Remote sensing instruments							
PHI	Polarimetric and heliospheric imager	Sami Solanki, Germany	Full-disc and high-resolution visible light imaging of the Sun				
EUI	Extreme ultraviolet imager	Pierre Rochus, Belgium	Studying fine-scale processes and large-scale eruptions				
STIX	Spectrometer/telescope for imaging X-rays	Arnold Benz, Switzerland	Studying hot plasmas and accelerated electrons				
METIS	Multi-element telescope for imaging and spectroscopy	Ester Antonucci, Italy	High-resolution UV and extreme UV coronagraphy				
SoloHI	Solar Orbiter heliospheric imager	Russ Howard, US	Observing light scattered by the solar wind over a wide field of view				
SPICE	Spectral imaging of the coronal environment	Facility instrument, ESA provided	Spectroscopy on the solar disc and corona				



High-latitude remote sensing

Perihelion remote sensing

High-latitude (

Science windows

- Orbit: 150-168 days
- In situ instruments on at all times
- Three science "windows" of 10 days each
- All remote sensing instruments operational
- Observing strategies based on science targets
 - Active regions, coronal hole boundaries, flares, high speed wind, polar structures
 - Spacecraft pointing to regions of interest
 - Requires careful planning
- Autonomous burst mode triggers for unpredictable events

Summary

- Solar Orbiter is Europe's mission to the Sun
- Major UK involvement
 - Excellent fit with UK science interests
 - 2 UK-led instruments, 2 major contribution
 - Astrium UK is prime contractor
- Get involved *now* to make sure your science interests are captured in the mission planning
- Solar Orbiter workshop, Bruges, 10-14 September 2012
- www.solarorbiter.org

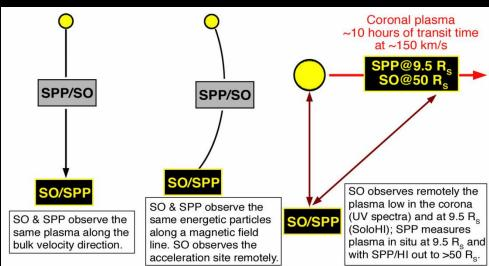
Back up slides

Links to Solar Probe Plus

- Many conjunctions will occur between Solar Orbiter and Solar Probe Plus
 - Extends science
 return from both
 msisions

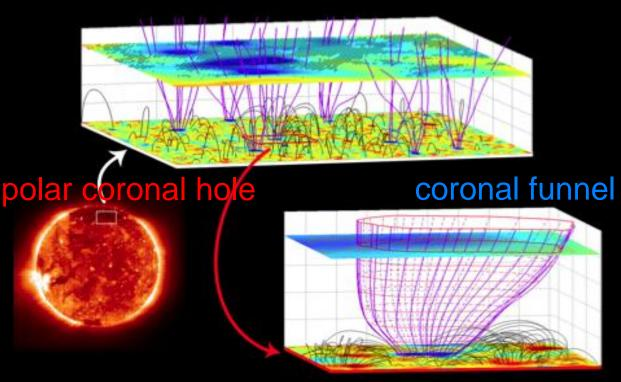


 Solar Probe Plus is not required for any Solar Orbiter science goal



How and where do the solar wind plasma and magnetic field originate in the corona?


- Solar wind is variable and structured
- Originates in complex magnetic "carpet"
- Small scale transient jets are common



• Solar Orbiter will measure the spatial and temporal variability of the solar source and solar wind in unprecedented detail

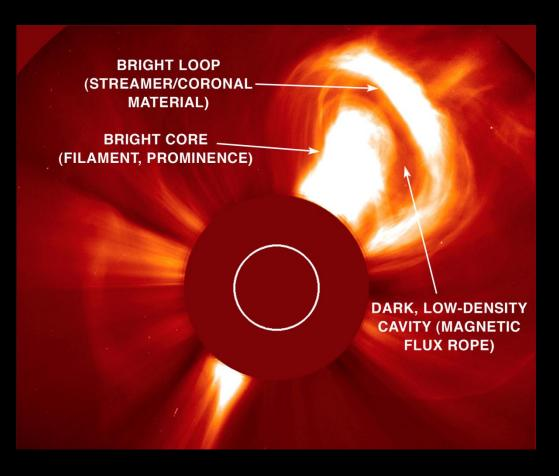
Linking Sun and the solar wind

- We need to measure the same parameter on the Sun and in space to make the link
 - Heavy ion charge states and composition
 - Magnetic polarity
 - Energetic particles
- Solar Orbiter will make all of these measurements with both remote sensing and in situ instruments

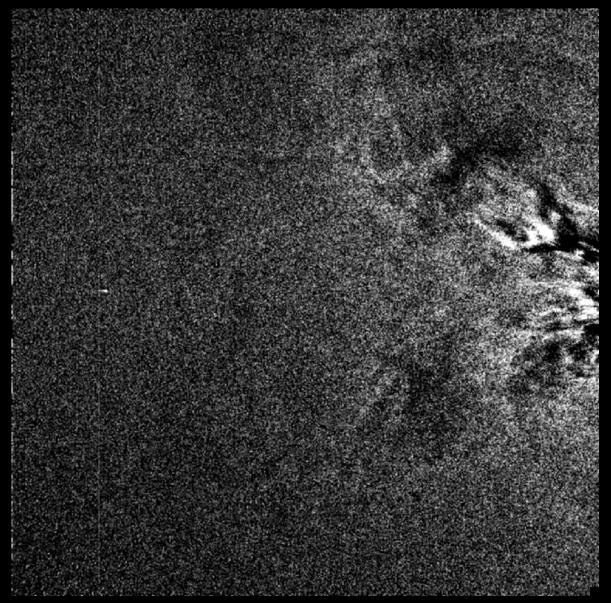


How do solar transients drive heliospheric variability?

- How are substructures of coronal mass ejections related to interplanetary transients?
- How are CMEs processed as they travel from the Sun?
- Solar Orbiter will image CMEs and measure their evolution in the inner heliosphere

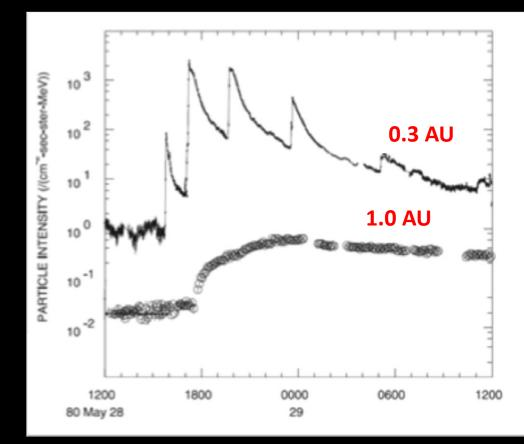


Coronal mass ejections in space



How do solar eruptions produce energetic particle radiation?

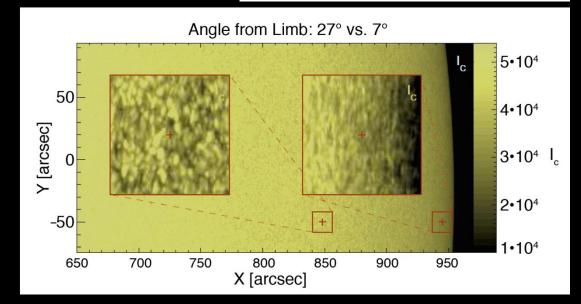
- Around 10% of coronal mass ejection energy is in accelerated particles
- Understanding release and transport mechanisms requires going close to the Sun
- Solar Orbiter will measure energetic particles within a mean free path of their acceleration site



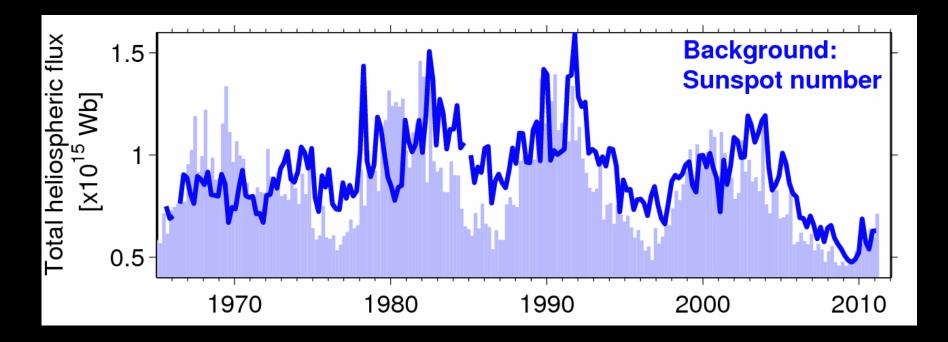
How does the solar dynamo work?

- The unexplored poles are central to the operation of the Sun's dynamo
- Equator 26 28 30 32 34 Rotation Period (days)

 Solar Orbiter will provide the first accurate measurements of polar flows and magnetic fields



The Sun has changed



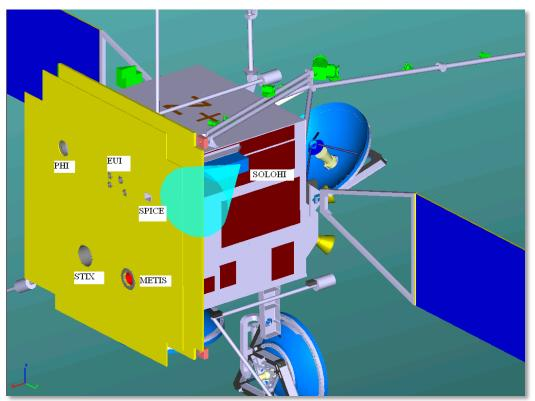
Europe's close encounter mission to the Sun

- Travel close to the Sun: 60 solar radii (0.28 AU)
- Observe solar regions for extended periods
- Travel to over 30° latitude, observing the Sun's polar regions
- Carry both in situ and remote sensing instruments
- Study how the Sun links into space

Solar Orbiter spacecraft



- 3-axis stabilised, Sunpointing
- Heat shield at front
- Solar panels rotate to reduce solar flux
- Imaging instruments have holes in heat shield
- Boom in shadow for magnetometer, search coil, SWA electron sensor



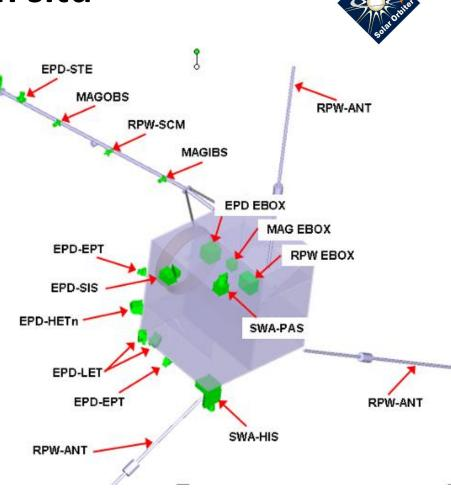
21 NAM, Llandudno, April 2011

Solar Orbiter spacecraft: in situ

SWA-EAS

0

- Particle instruments have multiple sensors to allow wide field of view
- Boom in shadow for magnetometer, search coil, electron sensor



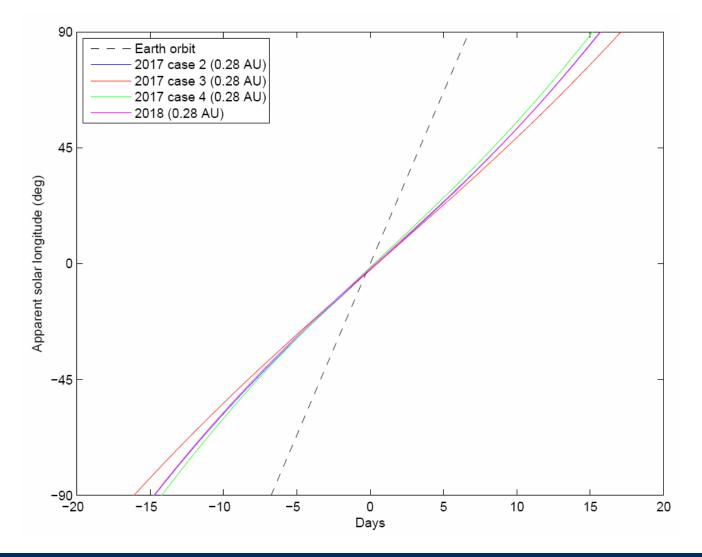
Time line



- January-June 2012: instrument Preliminary Design Reviews
- Sapcecraft PDR
- Early 2013: instrument Critical Design Reviews
- January 2015: instrument deliveries
- January 2017: launch

Feature motion





Orbit statistics



Case	2017 case 2	2017 case 3	2017 case 4	2018
Days above 20 deg	1504	1670	1620	1471
Days above 25 deg	660	884	796	657
Days above 30 deg	239	441	398	237
Days within 0.25 AU	0	0	0	0
Days within 0.3 AU	111	147	138	97
Days within 0.4 AU	765	732	828	758
Days within 0.5 AU	1593	1539	1586	1566
First time <0.3 AU	2020 day 173	2020 day 236	2020 day 180	2022 day 20
First time >20 deg	2020 day 109	2021 day 285	2022 day 115	2023 day 321
Days features visible	28	30	26	28